H45AL-2

2 FLUTE

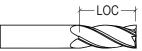
45° Helix

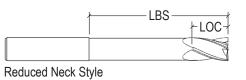
H45AL-2 / H45AL-RN-2																							
			Inches per Tooth (IPT)																				
Material Guide		SFM	1/8		3/16		1/4		3/8		1/2		3/4		1								
			Slot	Rgh	Fin	Slot	Rgh	Fin	Slot	Rgh	Fin	Slot	Rgh	Fin	Slot	Rgh	Fin	Slot	Rgh	Fin	Slot	Rgh	Fin
WROUGHT ALUMINUM ALLOY	2014, 5062, 6061, 7050, 7075, 7475	2100	.0007	.0014	.0018	.0010	.0021	.0021	.0014	.0028	.0023	.0020	.0042	.0027	.0027	.0055	.0032	.0038	.0078	.0037	.0048	.0100	.0045
CAST ALUMINUM ALLOY	319.0, 328.0, 355.0, 360.0, 380.0, 383.0, 390.0, 520.0, 535.0	1400	.0011	.0023	.0023	.0016	.0033	.0026	.0022	.0044	.0029	.0032	.0066	.0034	.0042	.0086	.0039	.0060	.0124	.0047	.0077	.0157	.0057
COPPER ALLOY	Cu-ETP, CuBe2, CuZn30, CuZn36Pb3, CuZn10, CuSn5	770	.0007	.0015	.0019	.0011	.0022	.0021	.0014	.0029	.0024	.0021	.0044	.0027	.0028	.0057	.0032	.0040	.0082	.0038	.0051	.0104	.0047

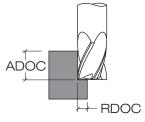
Milling Process	Style	ADOC	RDOC			
Slot (Full Slotting)	Non-Reached	Up to 200% Diameter	100% Diameter			
Siot (Full Siotting)	Reached	Up to Max LOC	100% Diameter			
Date (Traditional Doughing)	Non-Reached	125%-200% Diameter	30%-50% Diameter			
Rgh (Traditional Roughing)	Reached	Up to Max LOC	30%-50% Diameter			
Fin (Finishing)	N/A	Up to Max LOC	4%-6% Diameter			

NOTES:

IPT values shown are for 2.5xD length of cut tools, and should be adjusted for longer or shorter lengths of cut. Values shown are for non-reached tools. For tools with reaches greater than 3xD, IPT should be reduced. For more accurate running parameters, please refer to Machining Advisor Pro.







Regular Style

Key: LOC=Length of Cut

ADOC=Axial Depth of Cut F

RDOC=Radial Depth of Cut